ZONING INFORMATION:

ZONING DESIGNATION: R-2
TOTAL LAND AREA: 22,915 SF

MAXIMUM BUILDING COVER: 25% = 5,728 SF

PROPOSED LOT COVER:

EXISTING HOUSE 2,745 SF
EXISITING GARAGE 560 SF
PROPOSED PORCH & PERGOLA 440 SF
TOTAL BUILDING COVER 16% = 3,745 SF

MAX. DEVELOPMENT COVER 50% = 11,457.5 SF

PROPOSED DEVELOP. COVER:

 TOTAL BUILDING COVER
 3,723 SF

 EXIST. DRIVEWAY/AUTO COURT
 3,375 SF

 EXIST. BACK PATIO
 1,535 SF

 EXIST. WALKWAY TO HOUSE / PORCH
 556 SF

 PROPOSED POOL & POOL DECK
 875 SF

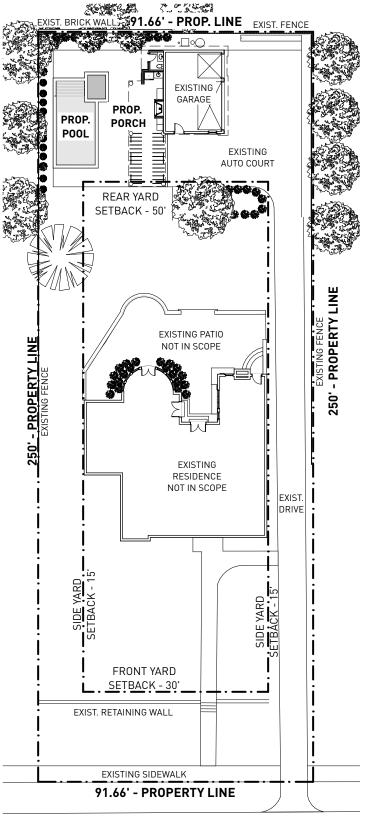
 TOTAL DEVELOPMENT COVERAGE
 41% = 9,507 SF

ACCESSORY USES OR STRUCTURES:

a. IT SHALL NOT BE LARGER THAN 35% OF THE
PRIMARY USE STRUCTURE: 2745 SF
ACCESSORY STRUCTURE: 1000 SF
(EXIST. GARAGE + ADDITION)

= 36%

- **b.** NOT APPLICABLE
- c. IT SHALL NOT BE USED AS A DWELLING UNIT
- d. IT MAY CONTAIN NO MORE THAN TWO OF THE FOLLOWING ELEMENTS: A BEDROOM; A KITCHEN; OR A BATHROOM, SO LONG AS IT DOES NOT QUALITY AS A DWELLING UNIT AS DEFINED IN CHAPTER 1230.
- e. IT SHALL NOT EXCEED ONE STORY IN HEIGHT, RIDGELINE NOT TO EXCEED 20' WITHOUT APPROVAL FROM THE BOARD OF ZONING AND PLANNING.



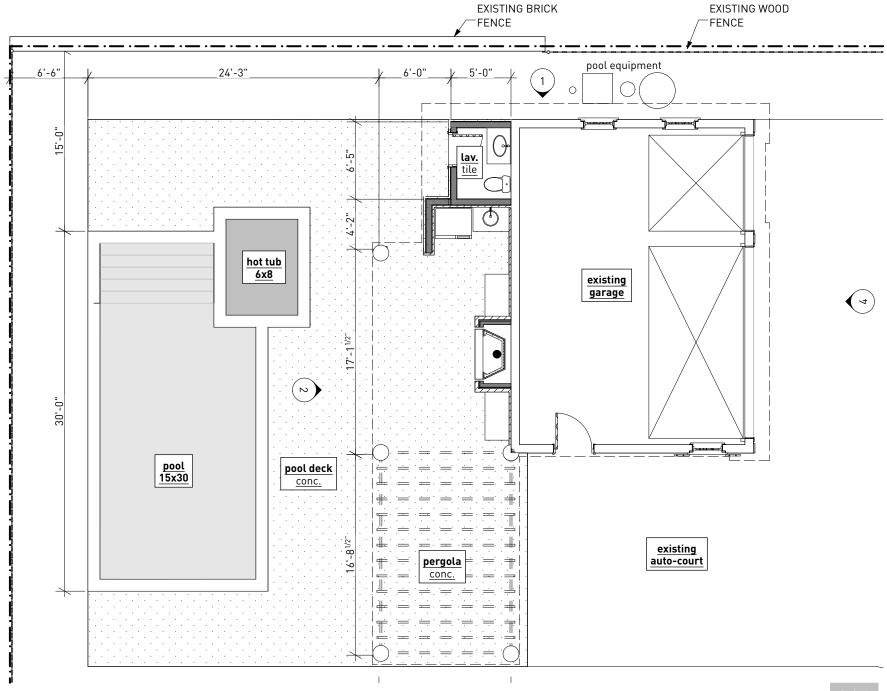
N. DREXEL AVE

GROSSMAN GARAGE ADDITION

231 N Drexel Ave | Bexley, OH | 43209 SCHEMATIC DESIGN UPDATE | 11 . 09 . 2020





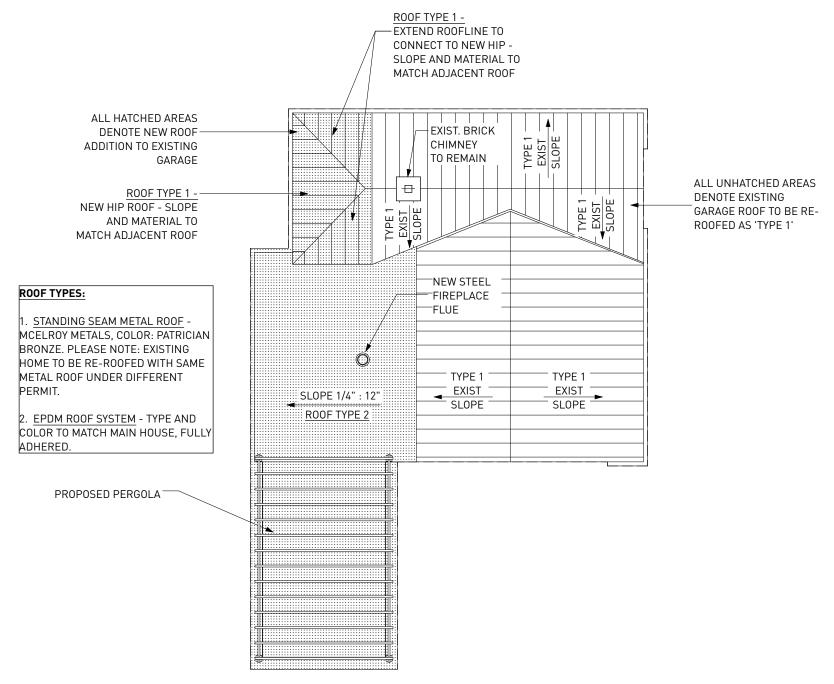


GROSSMAN GARAGE ADDITION

231 N Drexel Ave | Bexley, OH | 43209 SCHEMATIC DESIGN UPDATE | 11 . 09 . 2020









231 N Drexel Ave | Bexley, OH | 43209 SCHEMATIC DESIGN UPDATE | 11 . 09 . 2020

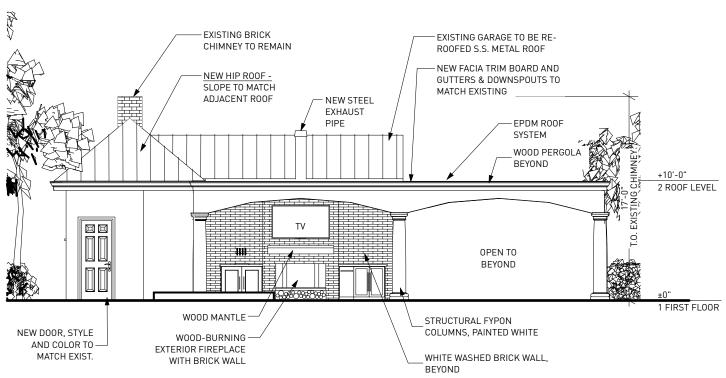






EXISTING CONDITION

NOT TO SCALE



GROSSMAN GARAGE ADDITION

231 N Drexel Ave | Bexley, OH | 43209 SCHEMATIC DESIGN UPDATE | 11 . 09 . 2020 **SOUTH ELEVATION**

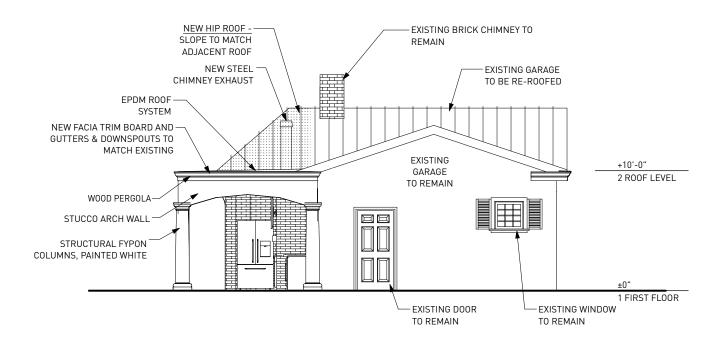
SCALE 1/8" = 1'-0"







EXISTING CONDITION
NOT TO SCALE



GROSSMAN GARAGE ADDITION

231 N Drexel Ave | Bexley, OH | 43209 SCHEMATIC DESIGN UPDATE | 11 . 09 . 2020 EAST ELEVATION

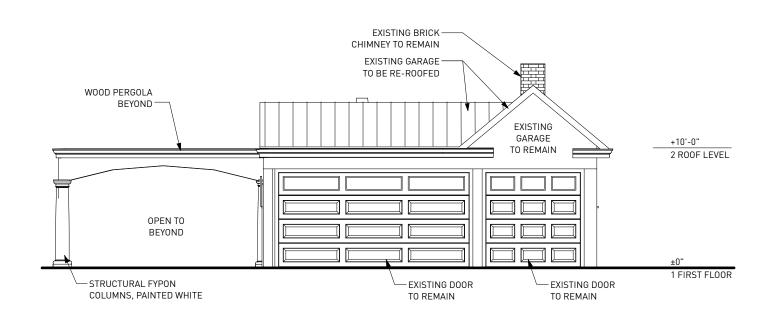
SCALE 1/8" = 1'-0"





EXISTING CONDITION

NOT TO SCALE



GROSSMAN GARAGE ADDITION

231 N Drexel Ave | Bexley, OH | 43209 SCHEMATIC DESIGN UPDATE | 11 . 09 . 2020 NORTH ELEVATION

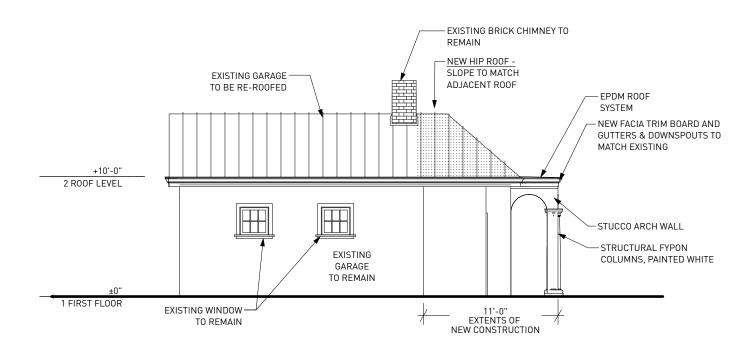
SCALE 1/8" = 1'-0"







EXISTING CONDITION
NOT TO SCALE




GROSSMAN GARAGE ADDITION

231 N Drexel Ave | Bexley, OH | 43209 SCHEMATIC DESIGN UPDATE | 11 . 09 . 2020 WEST ELEVATION

SCALE 1/8" = 1'-0"



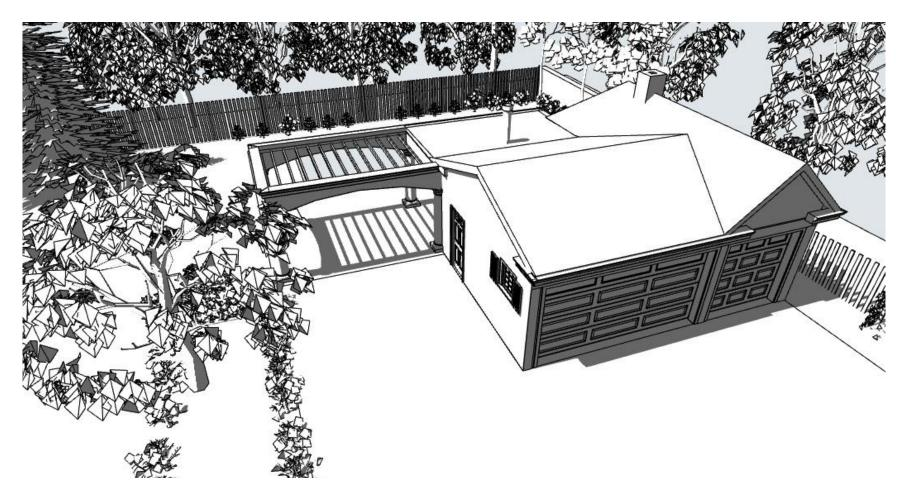


SOUTH-EAST 3D VIEW NOT TO SCALE

GROSSMAN GARAGE ADDITION 231 N Drexel Ave | Bexley, OH | 43209

SCHEMATIC DESIGN UPDATE | 11.09.2020





NORTH-EAST ARIAL VIEW NOT TO SCALE

GROSSMAN GARAGE ADDITION 231 N Drexel Ave | Bexley, OH | 43209

SCHEMATIC DESIGN UPDATE | 11.09.2020

