

STEVENS RESIDENCE

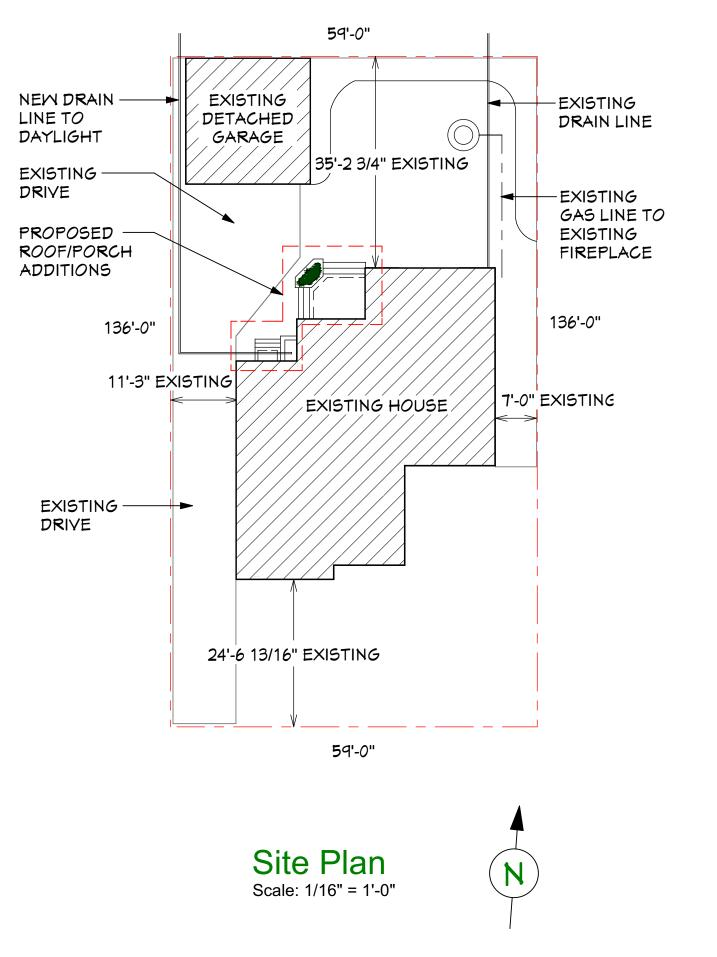
NJW Construction, INC. retains the common law copyright to the material appearing herein. This drawing is the property of NJW. Construction, INC. and is not to be used for any purpose other than the construction of this structure on this lot. All drawings and written material appearing herein constitute the original and unpublished work of NJW Construction, INC. and the same main to be copied, used or disclosed without the written consent of NJW Construction, INC.

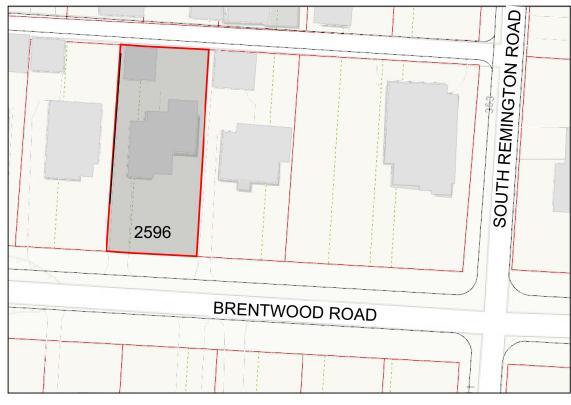
Please note that 3D renderings are not an exact representation of the built product. 3D rendering: are intended to portray a design direction and allow the owner to better visualize what the end product may be. Please refer to the construction documents for developed project details. NJW Construction, LLC. shall not be held liable for 3D renderings to match the built product.





PROJECT NAME:	STEVENS RESIDENCE
PROJECT DESCRIPTION:	PROJECT DESCRIPTION: EXTERIOR RENOVATION
PROJECT ADDRESS:	2596 BRENTWOOD ROAD BEXLEY, OH 43209
DATE:	Thursday, May 9, 2024





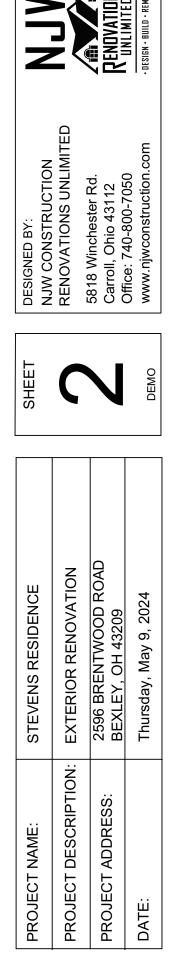
Vicinity Map

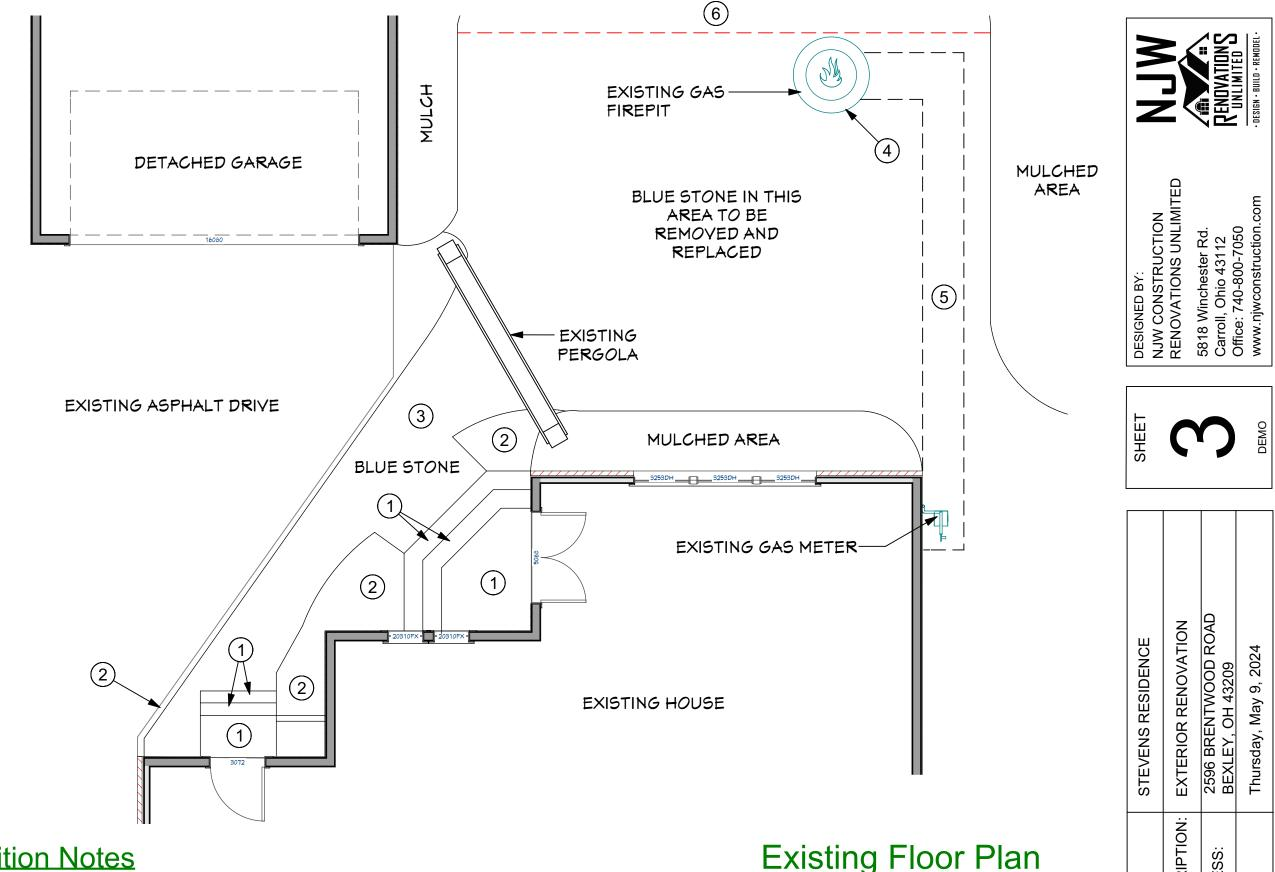
Site Plan Notes

1. Lot coverage to remain as is, no increase in lot coverage. 2. Setbacks to remain as is, no change in setbacks.

> NJW Construction, INC. retains the common law copyright to the material appearing herein. This drawing is the property of NJW, Construction, INC. and is not to be used for any purpose other than the construction of this structure on this lot. All drawings and written material appearing herein constitute the original and unpublished work of NJW Construction, INC. and the sam not be copied, used or disclosed without the written consent of NJW Construction. INC.

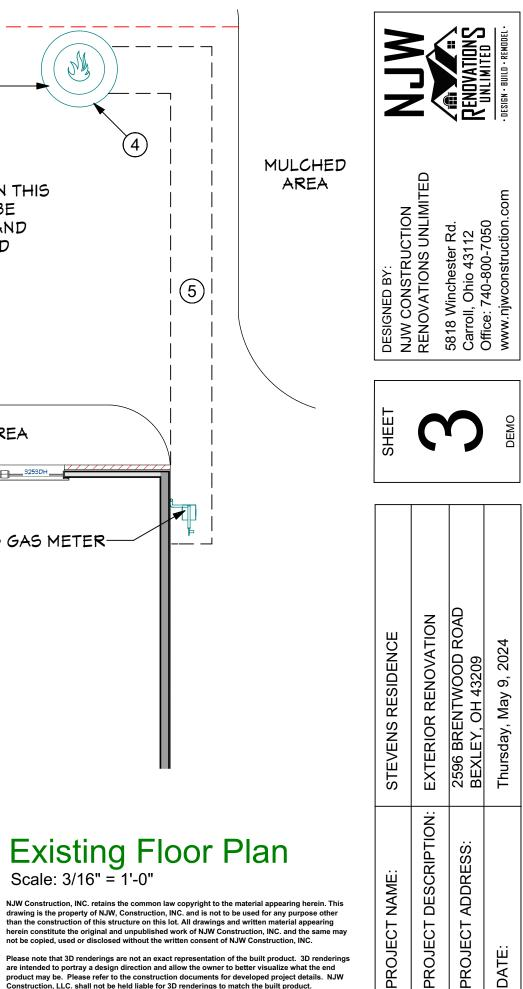
Please note that 3D renderings are not an exact representation of the built product. 3D rendering are intended to portray a design direction and allow the owner to better visualize what the end product may be. Please refer to the construction documents for developed project details. NJW Construction, LLC. shall not be held liable for 3D renderings to match the built product.





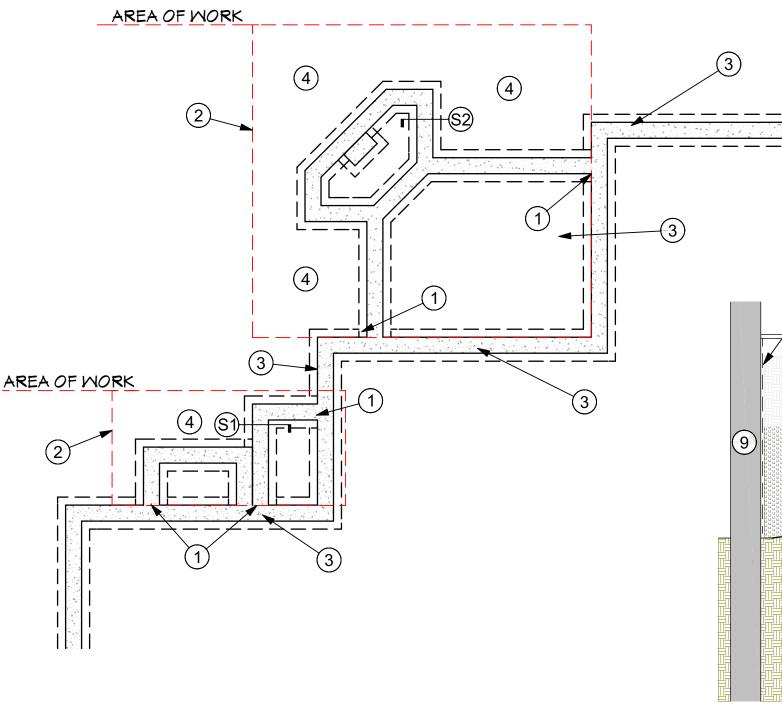
Existing Plan Demolition Notes

- 1. Remove existing paved steps as indicated
- 2. Remove all existing brick paving to be replaced with bluestone.
- 3. Remove existing bluestone save for reinstallation.
- 4. Demo existing fireplace. Cap existing gas line.
- 5. Remove bluestone and dig trench within dashed line area, prepare for new gas line to new fire pit.
- 6. Bluestone above red dashed line to remain.



NJW Construction, INC. retains the common law copyright to the material appearing herein. This drawing is the property of NJW, Construction, INC. and is not to be used for any purpose other than the construction of this structure on this lot. All drawings and written material appearing herein constitute the original and unpublished work of NJW Construction, INC. and the sam not be copied, used or disclosed without the written consent of NJW Construction. INC.

Please note that 3D renderings are not an exact representation of the built product. 3D rendering are intended to portray a design direction and allow the owner to better visualize what the end product may be. Please refer to the construction documents for developed project details. NJW Construction, LLC. shall not be held liable for 3D renderings to match the built product. DATE:



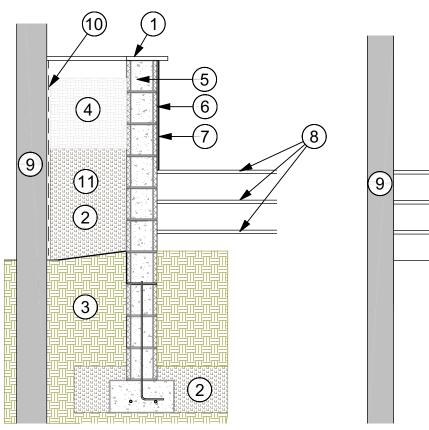
Foundation Plan Scale: 1/4" = 1'-0"

Foundation Plan Notes

- 1. Tie new foundation into existing foundation of existing house.
- 2. New foundation is indicated in area of work shown.
- 3. All existing foundation walls are outside area of work shown.
- 4. Remove existing bluestone and other landscaping to dig for footings/ foundation walls. Save for reinstallation.

Section Coded Notes

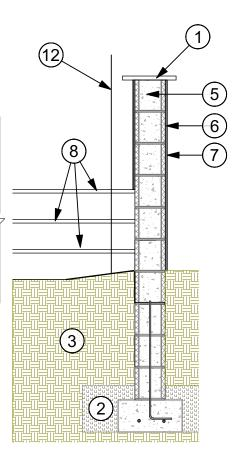
- 1. Limestone Cap
- 2. Gravel Fill
- 3. Compacted Fill
- 4. Garden Bed
- 5.8" Concrete Masonry Unit
- 6. 3/8" Base Coat Stucco
- 7. 1/8" Finish Coat Stucco
- 8. Limestone Tread Bluestone Landing
- 9. Existing Exterior Wall
- 10. Waterproofing Against Existing Stucco
- 11. Concrete basin with drainpipe connected to new irrigation line.
- 12. Railing



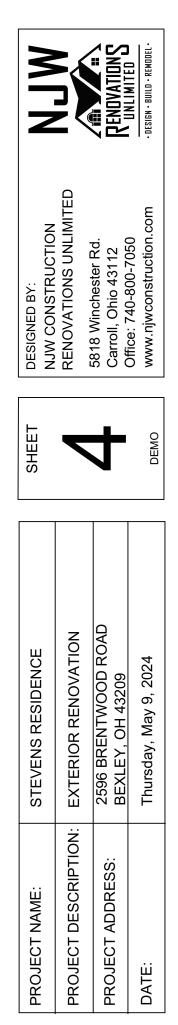
Wall Section - 1 Scale: 1/2" = 1'-0"

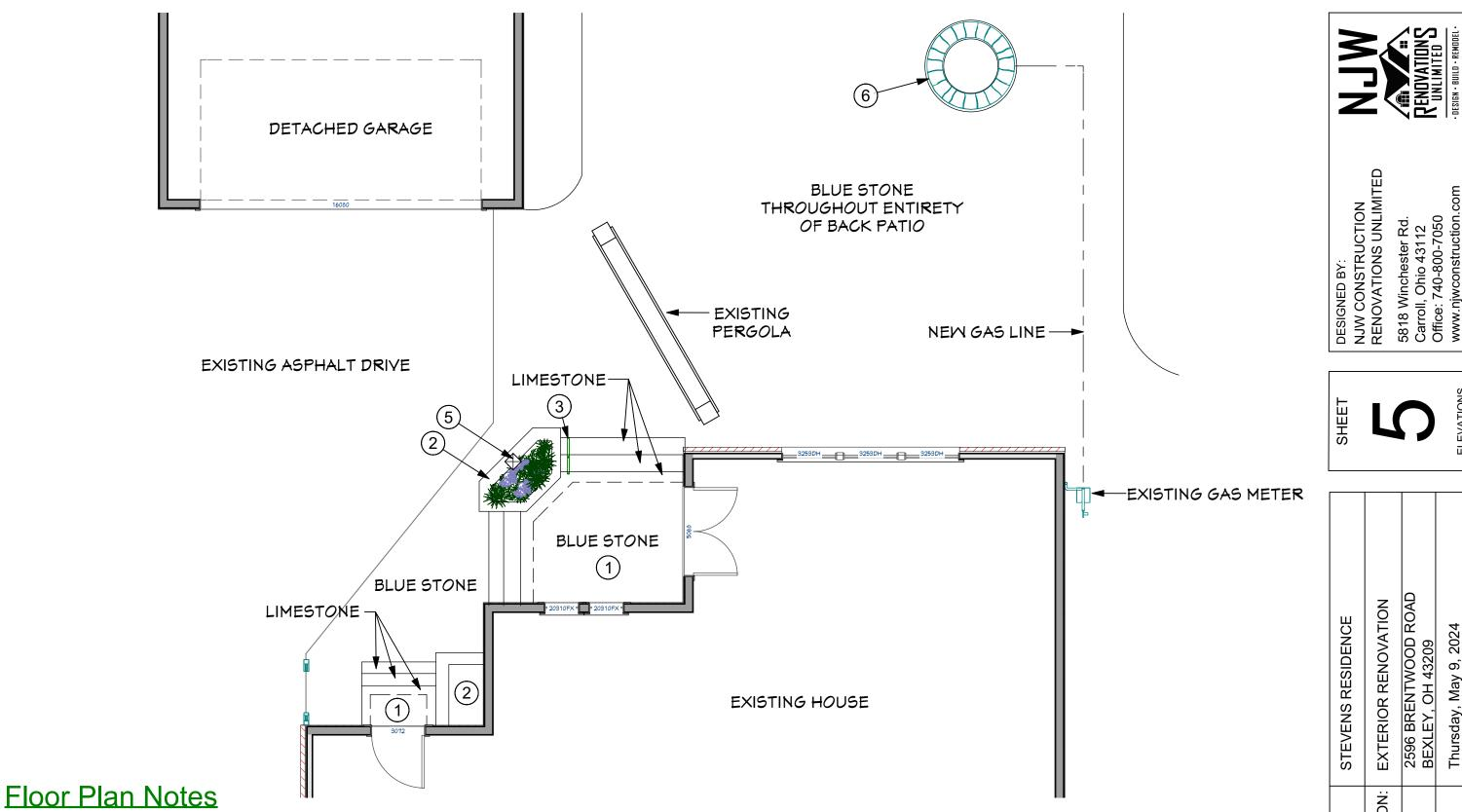
Wall Section - 2 Scale: 1/2" = 1'-0"

NJW Construction, INC. retains the common law copyright to the material app drawing is the property of NJW, Construction, INC. and is not to be used for any purpose other than the construction of this structure on this lot. All drawings and written material appearing herein constitute the original and unpublished work of NJW Construction not be copied, used or disclosed without the written consent of NJW Con



lease note that 3D renderings are not an exact representation of the built product. 3D renderin are intended to portray a design direction and allow the owner to better visualize what the end product may be. Please refer to the construction documents for developed project details. N.IW onstruction, LLC, shall not be held liable for 3D renderings to match the built product





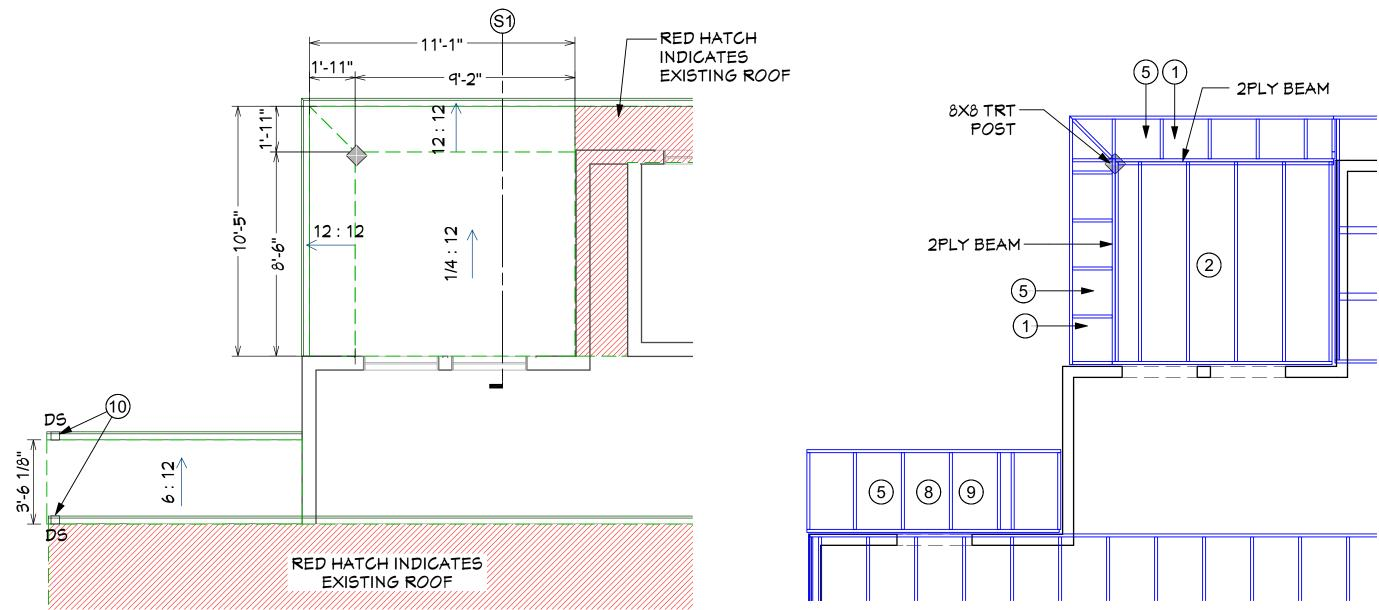
- 1. Install new paved steps with limestone treads and a limestone cap. Risers to be bluestone.
- 2. Install new stucco planter box with limestone cap. Planter box to have concrete basin with drain line running under new proposed paved steps. Drain line to tie into new irrigation line. See job superintendent prior to construction
- 3. Install new metal railing with metal handrail.
- 4. Install new roof over existing porch area as indicated. Refer to roof plan for layout and method of construction.
- 5. Install new 8X8 column to support new roof overhang. Post to be wrapped and finished with PVC.
- 6. Install new block fire pit with stucco exterior. Finish with limestone cap. Run gas line in existing trench from removed gas line during demolition.

Floor Plan - Proposed Scale 3/16":1'

NJW Con uction, INC. retains the common law copyright to the material appearing herein. This drawing is the property of NJW, Construction, INC. and is not to be used for any purpose other than the construction of this structure on this lot. All drawings and written material appearing herein constitute the original and unpublished work of NJW Construction, INC. and the sat not be copied, used or disclosed without the written consent of NJW Construction, INC.

Please note that 3D renderings are not an exact representation of the built product. 3D rendering are intended to portray a design direction and allow the owner to better visualize what the end product may be. Please refer to the construction documents for developed project details. NJW Construction, LLC. shall not be held liable for 3D renderings to match the built product.

PROJECT NAME:	STEVENS RESIDENCE
PROJECT DESCRIPTION:	PROJECT DESCRIPTION: EXTERIOR RENOVATION
PROJECT ADDRESS:	2596 BRENTWOOD ROAD BEXLEY, OH 43209
DATE:	Thursday, May 9, 2024



Roof Plan - Proposed

Scale 1/4":1'

Roof Framing Plan - Proposed

Scale 1/4":1'

Roof/Roof Framing Plan Notes

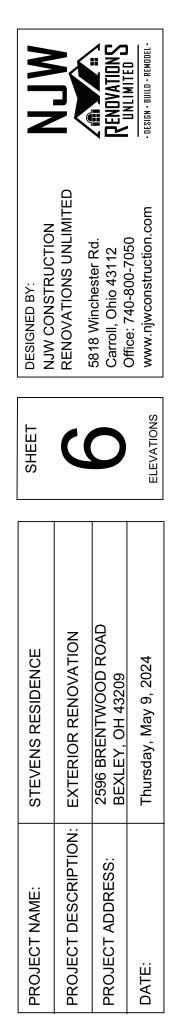
1. Install new roof indicated with SP 2x10 rafters @ 24" O.C and 2x8 ceiling joists at 24" O.C. See roof section S1 on sheet 7.

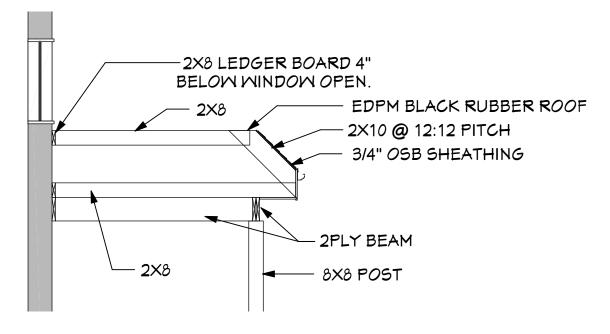
- 2. Install rubber roof in low-slope portion of roof.
- 3. Install new 8x8 treated post with concrete footing.
- 4. Sister new ceiling joists into existing floor joists on second floor.
- 5. Install 3/4" plywood sheathing finished with underlayment and 30-year dimensional shingles. Install ice guard 2'-0" past fascia board.
- 6. Fascia height to match existing adjacent roof. Install new gutters to match existing adjacent roof and tie into existing gutter run.
- 7. Soffit to be 1/2" smooth cement board with 1x material finish.
- 8. Install new roof indicated with SP 2X4 rafters at 24" O.C. and 2X4 ceiling joists at 24" O.C.
- 9. Install 2X6 ledger board with 2X6 sub-fascia
- 10. Install new downspout for new shed roof. Downspout for existing roof above to feed into new gutter of new shed roof. New downspout to feed new irrigation line.

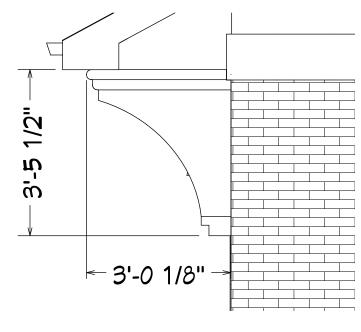
NJW Construction, INC. retains the common law copyright to the material appearing herein. This drawing is the property of NJW, Construction, INC. and is not to be used for any purpose other than the construction of this structure on this lot. All drawings and written material appearing herein constitute the original and unpublished work of NJW Construction, INC. and the same may not be copied, used or disclosed without the written consent of NJW Construction, INC.

Please note that 3D renderings are not an exact representation of the built product. 3D renderings are intended to portray a design direction and allow the owner to better visualize what the end product may be. Please refer to the construction documents for developed project details. NJW Construction, LLC. shall not be held liable for 3D renderings to match the built product.





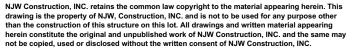




Roof Section - 1

Scale 1/4":1'

Elevation - Corbel Scale 1/4":1'

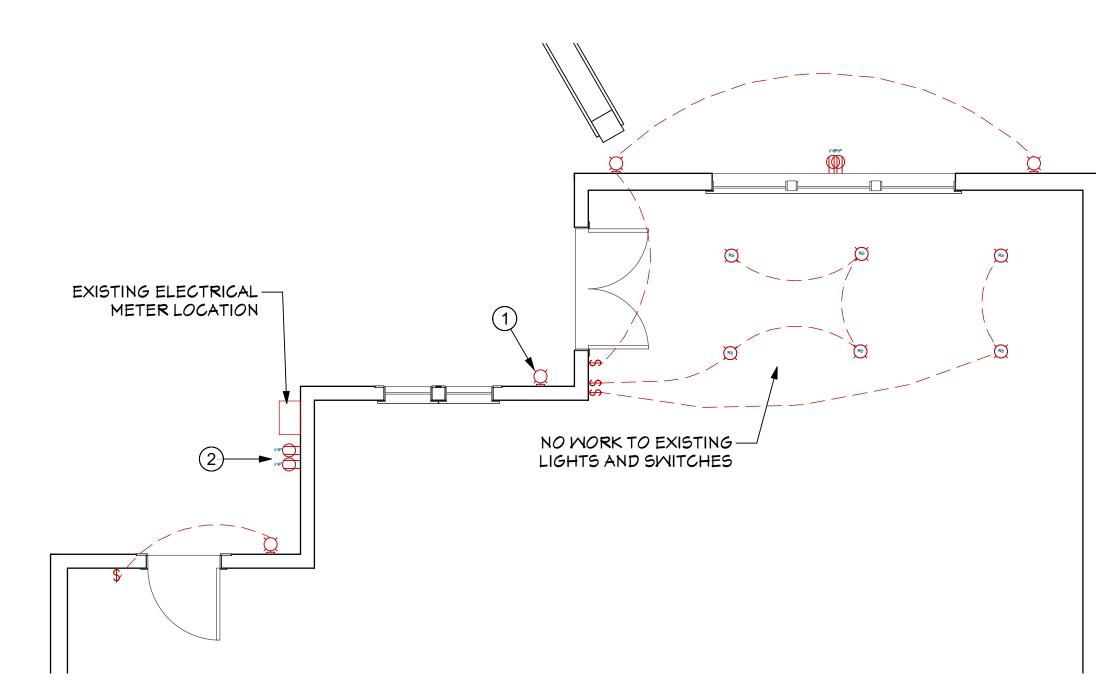


Please note that 3D renderings are not an exact representation of the built product. 3D renderings are intended to portray a design direction and allow the owner to better visualize what the end product may be. Please refer to the construction documents for developed project details. NJW Construction, LLC. shall not be held liable for 3D renderings to match the built product.





PROJECT NAME:	STEVENS RESIDENCE
PROJECT DESCRIPTION:	PROJECT DESCRIPTION: EXTERIOR RENOVATION
PROJECT ADDRESS:	2596 BRENTWOOD ROAD BEXLEY, OH 43209
DATE:	Thursday, May 9, 2024



Existing Electrical Notes

1. Remove existing exterior light sconce.

2. Remove existing damaged exterior receptacles



NJW Construction, INC. retains the common law copyright to the material appearing herein. This drawing is the property of NJW, Construction, INC. and is not to be used for any purpose other than the construction of this structure on this lot. All drawings and written material appearing herein constitute the original and unpublished work of NJW Construction, INC. and the same may not be copied, used or disclosed without the written consent of NJW Construction, INC.

Please note that 3D renderings are not an exact representation of the built product. 3D renderings are intended to portray a design direction and allow the owner to better visualize what the end product may be. Please refer to the construction documents for developed project details. NJW Construction, LLC. shall not be held liable for 3D renderings to match the built product.

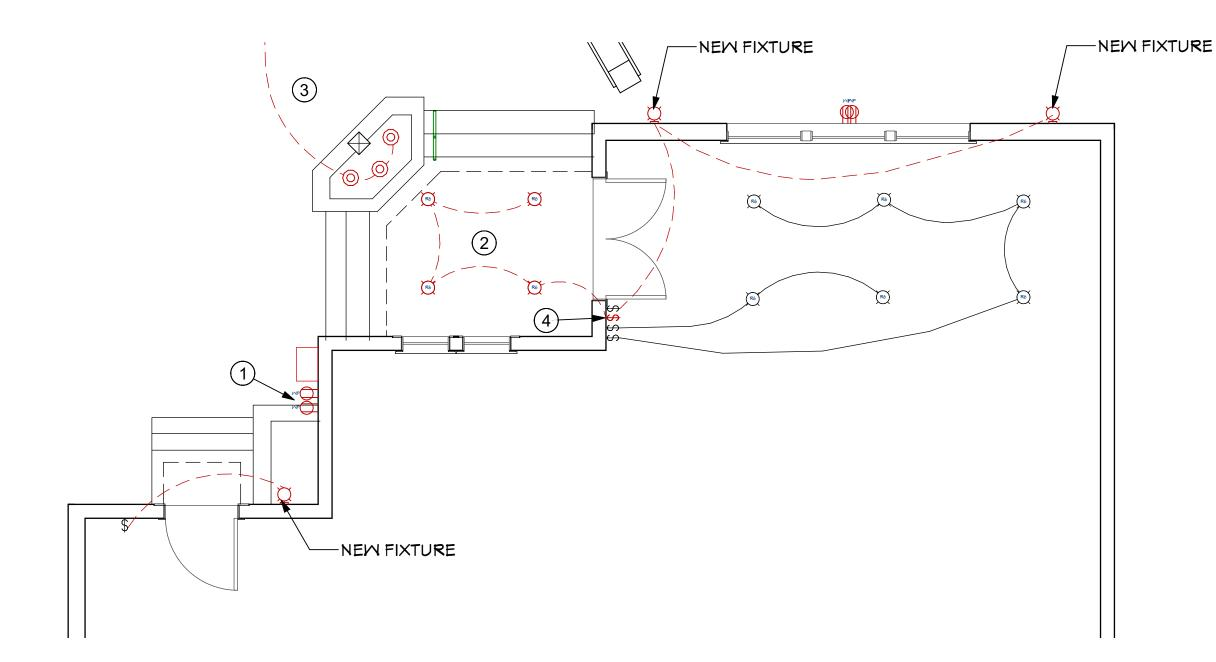
Existing Electrical Plan





NOVATION	
OOD ROAD	
.3209 9, 2024	

PROJECT NAME:	STEVENS RESIDENCE
PROJECT DESCRIPTION:	EXTERIOR RENOVATION
PROJECT ADDRESS:	2596 BRENTWOOD ROAD BEXLEY, OH 43209
DATE:	Thursday, May 9, 2024



Electrical Plan Notes

- 1. Install new 4-gang weather-resistant receptacle in place of existing, damaged receptacle.
- 2. Install 4 new 6" LED can lights in ceiling of new roof.
- 3. Install 3 new exterior landscaping solar up-lights in new planter box. Run conduit to new up-lights. Tie conduit into existing landscaping light switch in garage.
- 4. Install new smart switch for new exterior lighting.

Electrical Plan -Proposed

Scale 1/4":1'

NJW Construction, INC. retains the common law copyright to the material appearing herein. This drawing is the property of NJW, Construction, INC. and is not to be used for any purpose other than the construction of this structure on this lot. All drawings and written material appearing herein constitute the original and unpublished work of NJW Construction, INC. and the sam not be copied, used or disclosed without the written consent of NJW Construction, INC.

Please note that 3D renderings are not an exact representation of the built product. 3D renderings are intended to portray a design direction and allow the owner to better visualize what the end product may be. Please refer to the construction documents for developed project details. NJW Construction, LLC. shall not be held liable for 3D renderings to match the built product.









PROJECT NAME:	STEVENS RESIDENCE
PROJECT DESCRIPTION:	PROJECT DESCRIPTION: EXTERIOR RENOVATION
PROJECT ADDRESS:	2596 BRENTWOOD ROAD BEXLEY, OH 43209
DATE:	Thursday, May 9, 2024






NJW Construction, INC. retains the common law copyright to the material appearing herein. This drawing is the property of NJW, Construction, INC. and is not to be used for any purpose other than the construction of this structure on this lot. All drawings and written material appearing herein constitute the original and unpublished work of NJW Construction, INC. and the same may not be copied, used or disclosed without the written consent of NJW Construction, INC.

Please note that 3D renderings are not an exact representation of the built product. 3D renderings are intended to portray a design direction and allow the owner to better visualize what the end product may be. Please refer to the construction documents for developed project details. NJW Construction, LLC. shall not be held liable for 3D renderings to match the built product.





PROJECT NAME:	STEVENS RESIDENCE
PROJECT DESCRIPTION:	PROJECT DESCRIPTION: EXTERIOR RENOVATION
PROJECT ADDRESS:	2596 BRENTWOOD ROAD BEXLEY, OH 43209
DATE:	Thursday, May 9, 2024




Proposed Perspective Rendering Not to Scale

NJW Construction, INC. retains the common law copyright to the material appearing herein. This drawing is the property of NJW, Construction, INC. and is not to be used for any purpose other than the construction of this structure on this lot. All drawings and written material appearing herein constitute the original and unpublished work of NJW Construction, INC. and the same may not be copied, used or disclosed without the written consent of NJW Construction, INC.




Please note that 3D renderings are not an exact representation of the built product. 3D renderings are intended to portray a design direction and allow the owner to better visualize what the end product may be. Please refer to the construction documents for developed project details. NJW Construction, LLC. shall not be held liable for 3D renderings to match the built product.





PROJECT NAME:	STEVENS RESIDENCE
PROJECT DESCRIPTION:	PROJECT DESCRIPTION: EXTERIOR RENOVATION
PROJECT ADDRESS:	2596 BRENTWOOD ROAD BEXLEY, OH 43209
DATE:	Thursday, May 9, 2024



Proposed Perspective Rendering Not to Scale

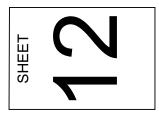
NJW Construction, INC. retains the common law copyright to the material appearing herein. This drawing is the property of NJW, Construction, INC. and is not to be used for any purpose other than the construction of this structure on this lot. All drawings and written material appearing herein constitute the original and unpublished work of NJW Construction, INC. and the same may not be copied, used or disclosed without the written consent of NJW Construction, INC.

Please note that 3D renderings are not an exact representation of the built product. 3D renderings are intended to portray a design direction and allow the owner to better visualize what the end product may be. Please refer to the construction documents for developed project details. NJW Construction, LLC. shall not be held liable for 3D renderings to match the built product.



DESIGNED BY: NJW CONSTRUCTION RENOVATIONS UNLIMITED

5818 Winchester Rd. Carroll, Ohio 43112 Office: 740-800-7050 www.njwconstruction.com



PROJECT NAME:	STEVENS RESIDENCE
PROJECT DESCRIPTION:	PROJECT DESCRIPTION: EXTERIOR RENOVATION
PROJECT ADDRESS:	2596 BRENTWOOD ROAD BEXLEY, OH 43209
DATE:	Thursday, May 9, 2024