

SNOWDON RESIDENCE

2711 BRENTWOOD ROAD BEXLEY, OHIO 43209

BEXLEY ARCHITECTURAL REVIEW BOARD LAST REVISED: AUGUST 24, 2023

CONTENTS

- A ADMINISTRATIVE
- B EXISTING SITE CONDITIONS
- C EXISTING CONDITION PHOTOS
- D SITE PLANS
- E ELEVATIONS + RENDERINGS
- F MATERIAL PALETTE
- G FLOOR PLANS

Marlee and Rick Snowdon 326 N Columbia Ave Bexley, OH 43209

August 3, 2023

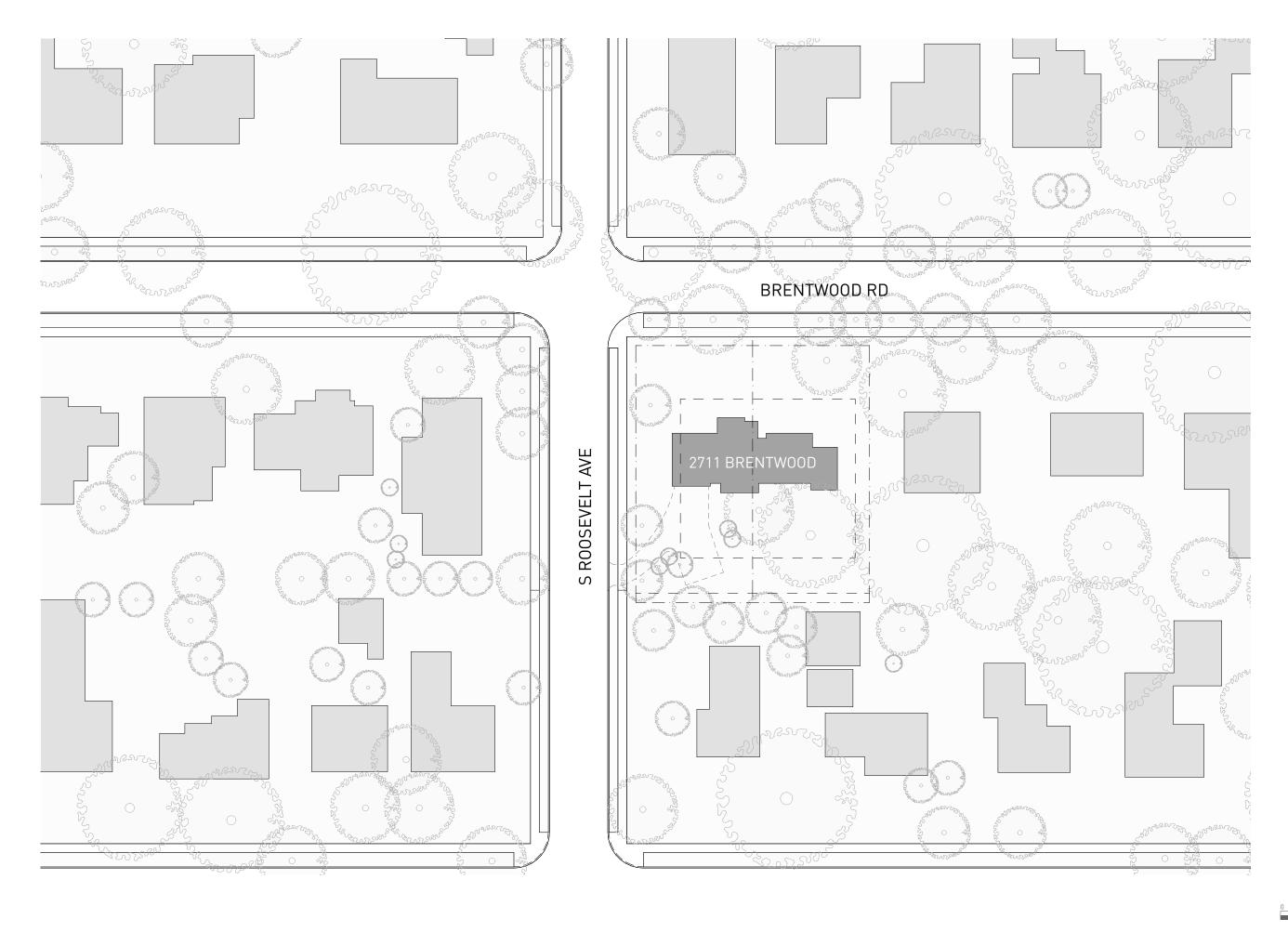
City of Bexley 2242 E Main St Bexley, OH 43209

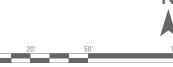
Dear All,

Please be advised, that my wife, Marlee Snowdon, and I are the owners of the property located at 2711 Brentwood, and we authorize Andrew Rosenthal / GRA+D Architects to act as our representatives throughout the design approval and building permitting process.

BEXLEY ARB REVIEW

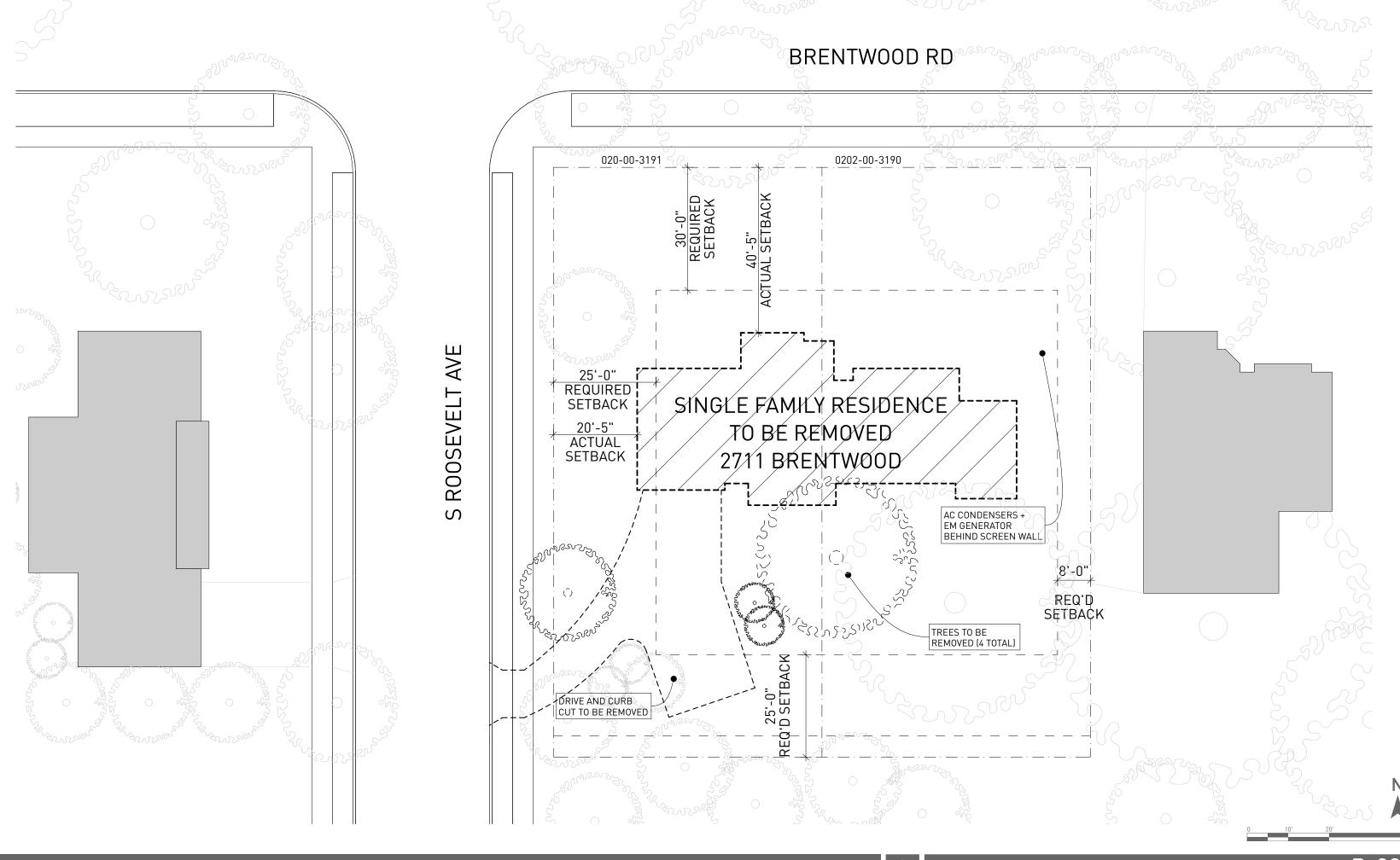
GR A-01 **SNOWDON RESIDENCE** ADMINISTRATIVE ITEMS 2711 BRENTWOOD RD | BEXLEY, OH $\mathbf{A} \mid \mathbf{D}$ LAST REVISED: AUGUST 4, 2023





B-01


LAST REVISED: AUGUST 4, 2023



 $\mathbf{A} \mathbf{D}$







SNOWDON RESIDENCE

G R A D























EXISTING CONDITION PHOTOS





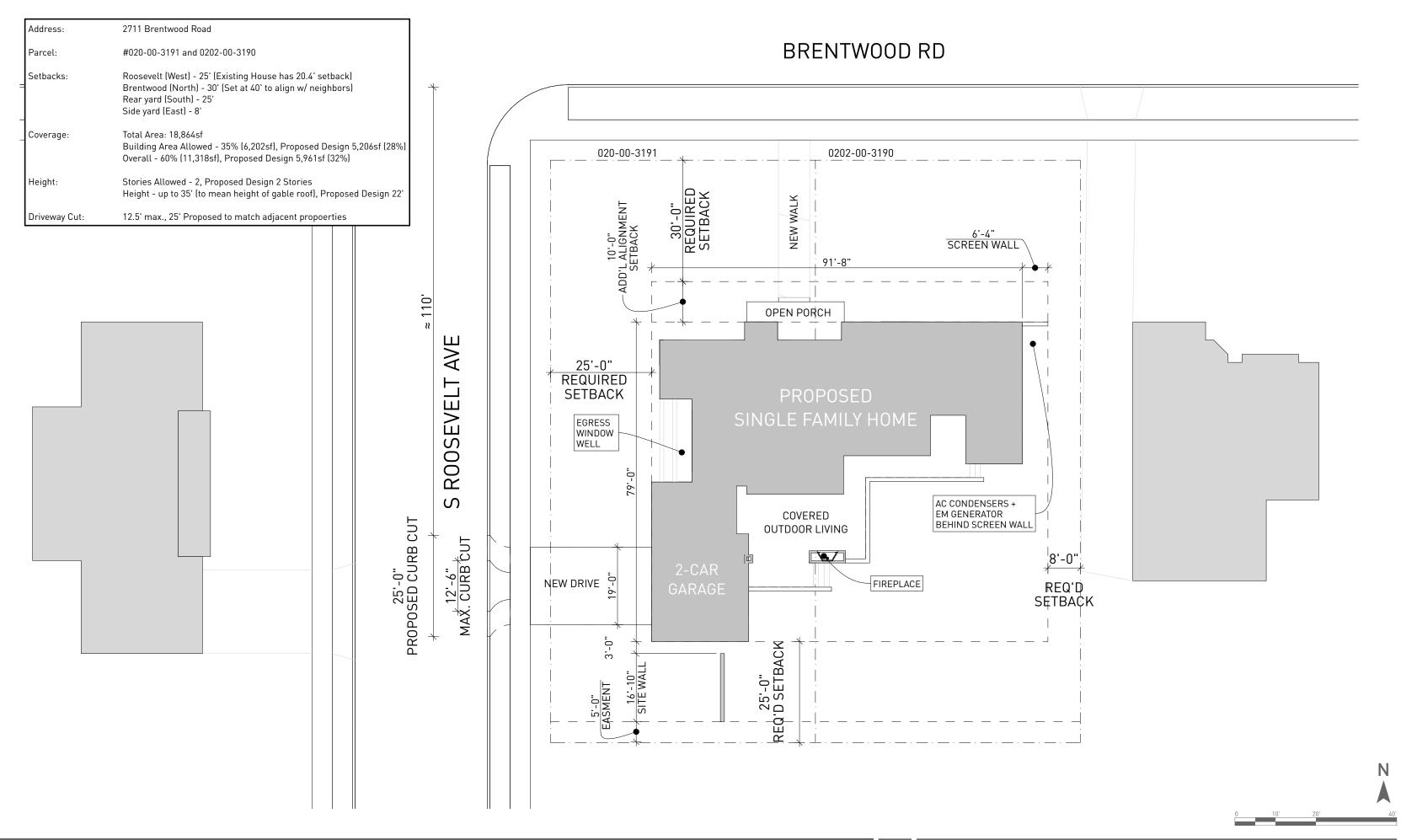










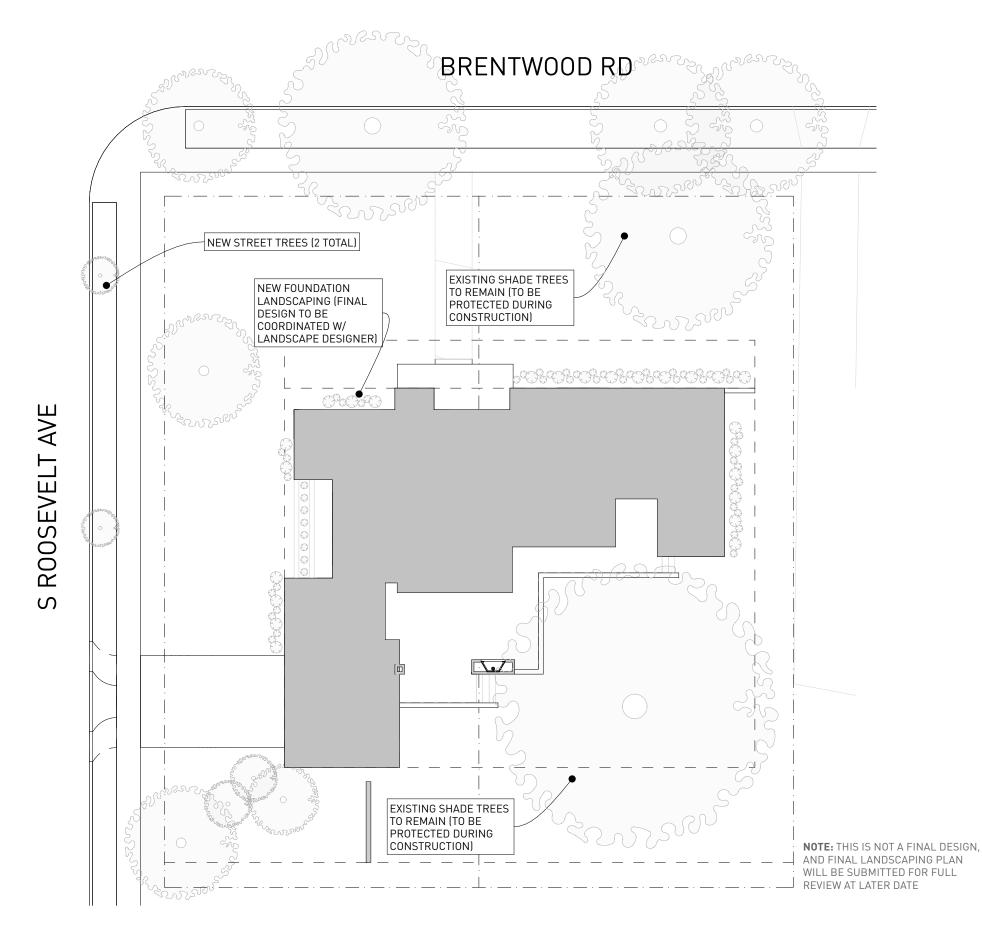


SNOWDON RESIDENCE

GR

PROPOSED SITE PLAN - LOT COVERAGE

D-01



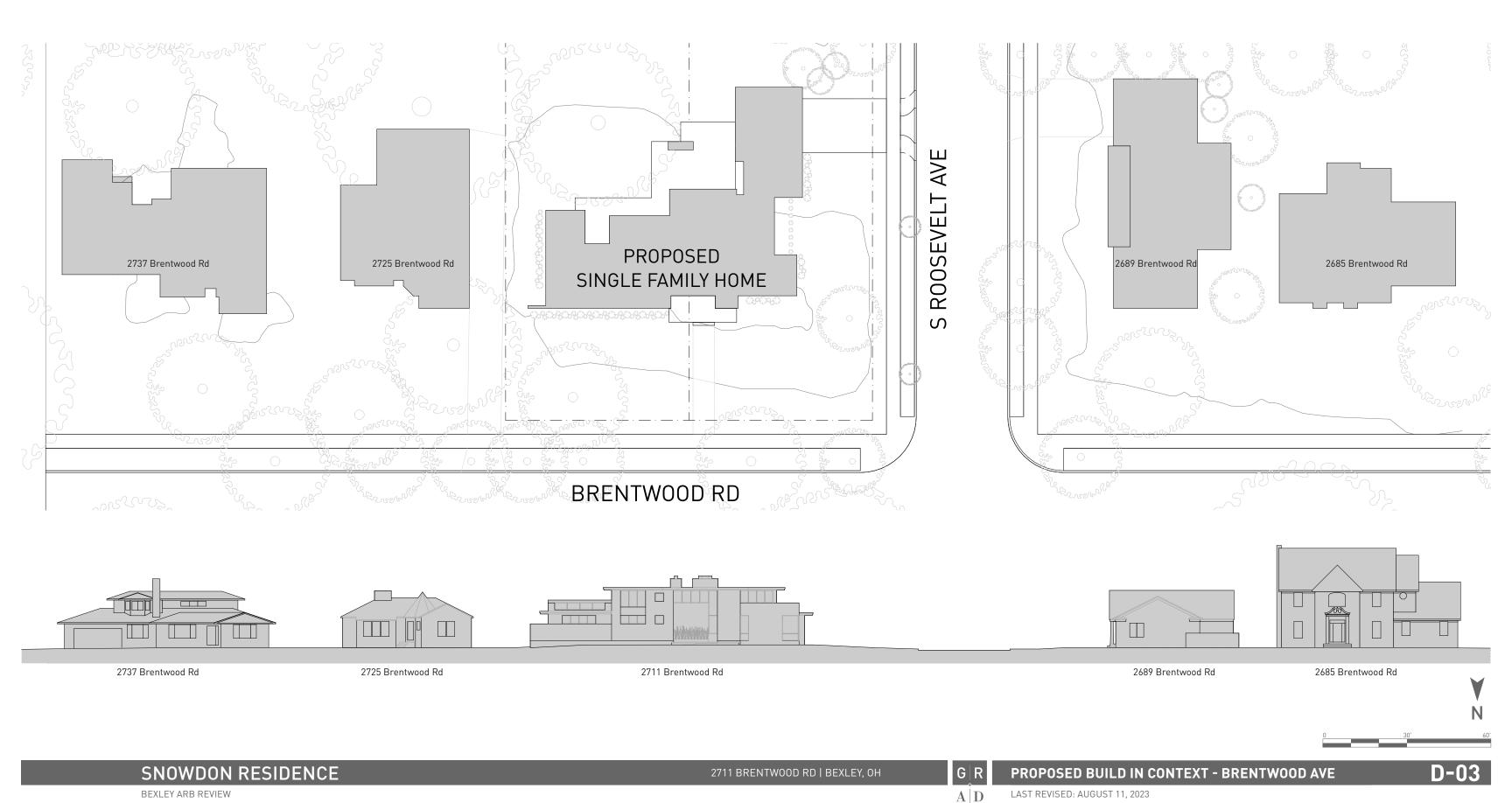


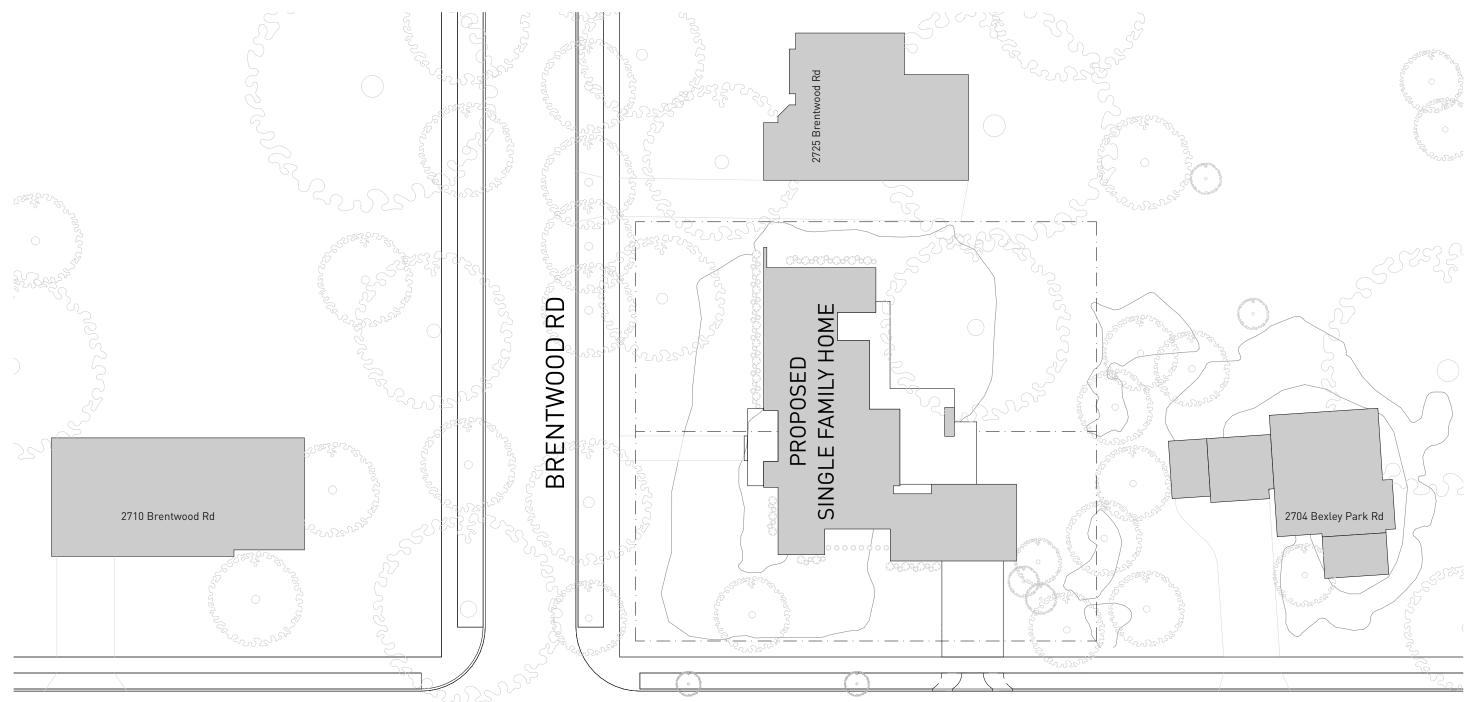
D-02

SNOWDON RESIDENCE

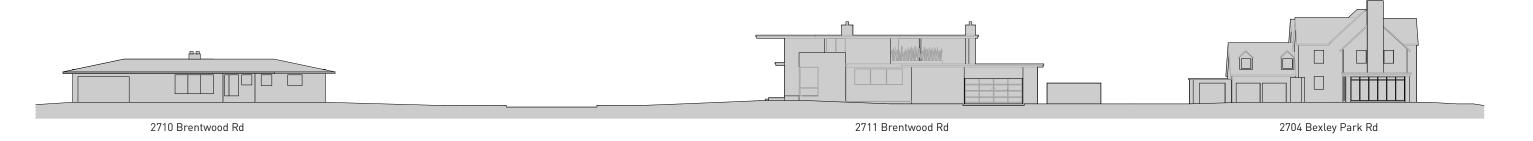
PROPOSED SITE PLAN - LANDSCAPE (CONCEPTUAL)

GR $\mathbf{A} \mathbf{D}$

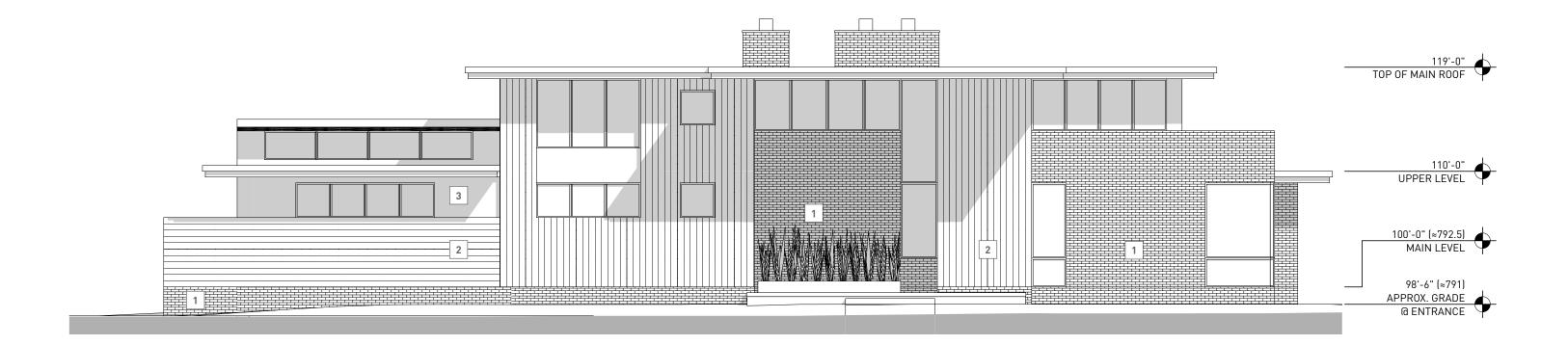


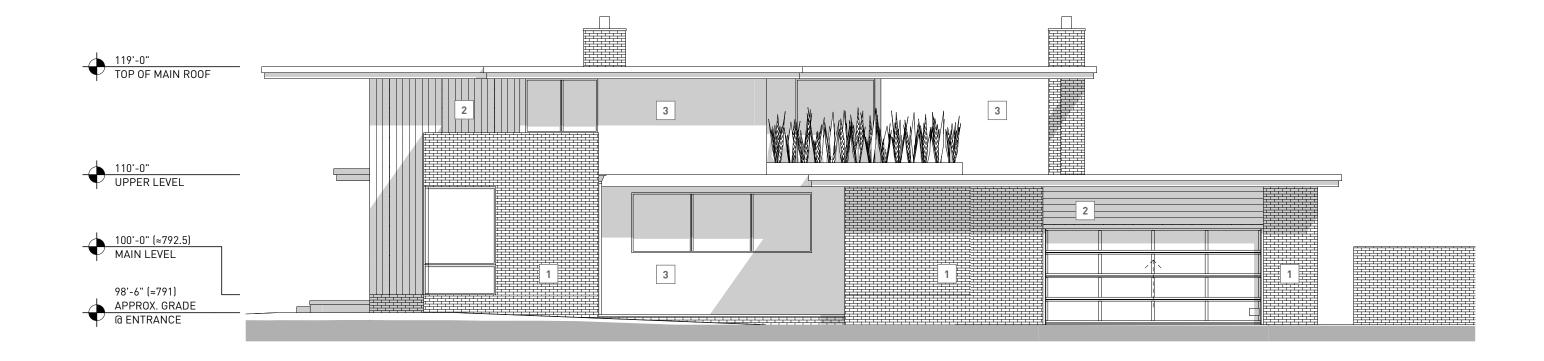








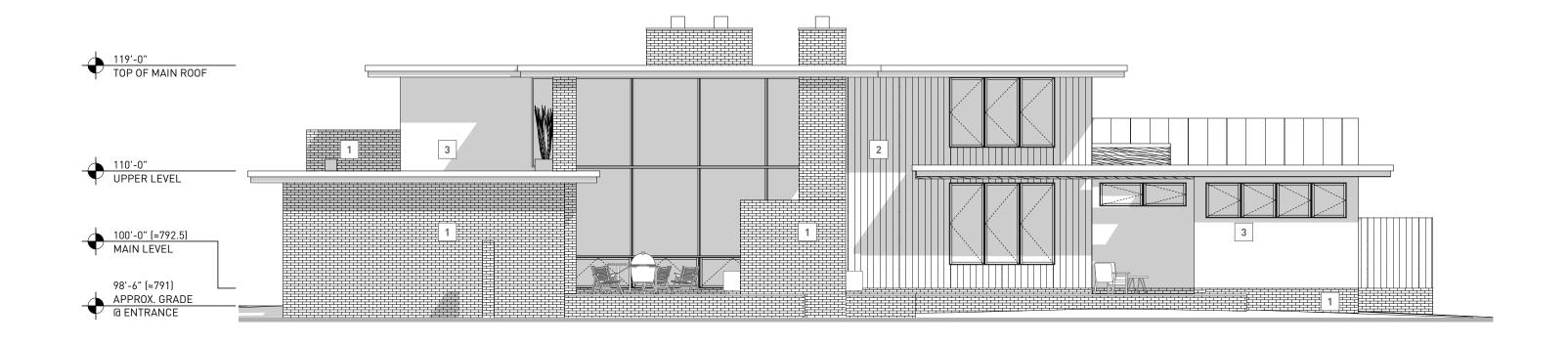




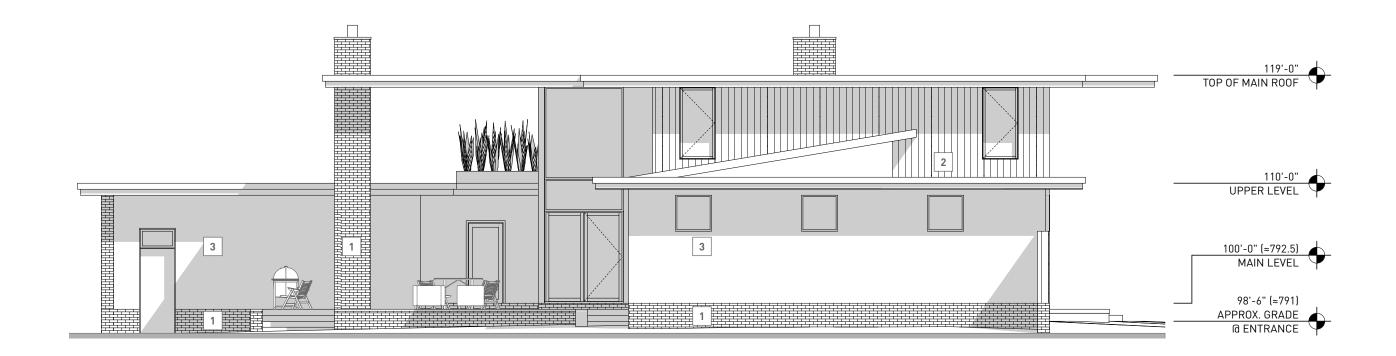


E-02

G R A D



G R A D







SNOWDON RESIDENCE 2711 BRENTWOOD RD | BEXLEY, OH G R PROPOSED BUILD - SUN STUDIES E-05





SNOWDON RESIDENCE

G R



SNOWDON RESIDENCE

BEXLEY ARB REVIEW

 $\mathbf{A} \mid \mathbf{D}$



SNOWDON RESIDENCE

2711 BRENTWOOD RD | BEXLEY, OH

RENDERING - VIEW FROM INTERSECTION

E-09



[1] BRICK VENEER BLACK DIAMOND VELOUR BELDEN DARK GROUT



[2] WOOD SIDING CLEAR CEDAR BUFFALO LUMBER CO STAINED OLYMPIC 717



[3] STUCCO WHITE SANTA BARBARA FINISH

MATERIAL FINISHES

SNOWDON RESIDENCE

PROPOSED FINISHES & PRODUCTS

Avante® garage doors are designed with architects, contractors and homeowners in mind. With a sleek aesthetic and section seal, these doors are the perfect choice to modernize any home. Not only can they transform garages, they can also be used as an indoor loft partition or as versatile solarium doors. Many glass options are available to control the degree of light transmission and privacy.










STYLE AND CONSTRUCTION

- Aluminum frame provides a virtually maintenance-free, long-lasting door.
- Intellicore® polyurethane insulated rails and stiles. (Model AXII)
- R-value 3.8/U-factor 0.86.
 (Model AXU when glazed with clear insulated glass)
- Many glass and panel options available.
- Section joint seal helps keep out air and water. Integral reinforcing fin provides increased
- strength and longevity. (Available on double car models) Heavy-duty steel ball bearing rollers with
- nylon tires provide quiet operation. *Doors wider than 14' include built-in reinforcing fin. Standard doors 12' and under do not use built-in reinforcing fin. Usage on widths 12'2" to 14' depend upon glass weight. WiNDCODE® doors may vary. Contact your Clopay Dealer for details. Calculated door section R-value is in accordance with DASMA TDS-163.



FRAME/SOLID PANEL COLOR OPTIONS






Due to the anodizing process.

CUSTOM PAINT OPTIONS





DOOR DESIGNS



HARDWARE Attractive color-matched aluminum grip handles. Available in all standard color options.

WARRANTIES FINISH HARDWARE 5YR SARRANTY

GLASS/PANEL OPTIONS





















Glass available in single pane or insulated (laminated and mirrored glass not available insulated).

Panels can be aluminum to match the aluminum frame. Glass/acrylic panels may be combined with aluminum panels. Custom glass and colors available.

WIND CODE"

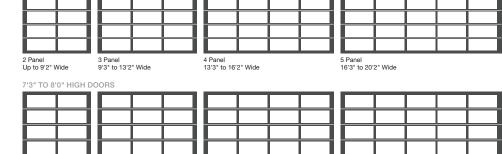
Doors available to meet many regional wind load requirements. WwwCooe® doors over 16' wide may have reinforcement hardware that shows through the glass panels of the door.



A D

PANEL CONFIGURATIONS (Examples of common sizes shown below)

3 Panel 9'3" to 13'2" Wide



5 Panel 16'3" to 20'2" Wide

4 Panel 13'3" to 16'2" Wide





Visit <u>clopaydoor.com</u> or call **1-800-2CLOPAY (225-6729)** for more information on Clopay, America's Favorite Garage Doors.



MADE IN USA F D D P B in 0 ©2023 Clopay Corporation. All rights reserved. RSDR-AVANTEAXSS-19 REV0423



imagine

GARAGE DOOR

F-02 **SNOWDON RESIDENCE** GR **PROPOSED FINISHES & PRODUCTS** 2711 BRENTWOOD RD | BEXLEY, OH

WAC LIGHTING

Caliber

Outdoor Wall Sconce 3000K

Model & Size	Color Temp & CRI	Watt	Lumens	Finish
O WS-W36614 14" - 2 Lights	O 3000K 90	21W	1140	O AL Brushed Aluminum O BK Black O BZ Bronze

Example: WS-W36614-BZ

For custom requests please contact customs@waclighting.com

DESCRIPTION

Light projection tuned with precision.

FEATURES

- Discrete cylinder with minimal mounting hardware
- Weather-resistant powder coated finish
- WS-W36614 is Up & down light, WS-W36610 is one direction
- Light engine is factory sealed for maximum protection from the elements
- Driver concealed within the fixture
- 5 year warranty

Construction:

SPECIFICATIONS

3000K Color Temp: 120-277V,50/60Hz Input: 90 CRI: ELV: 100-10% Dimming: 72000 Hours Rated Life: Can be mounted on wall in all orientations Mounting: ETL, cETL,IP65 Standards: Wet Location Listed

Aluminum hardware with lens diffuser





Fixture Type:

Project:

Location:

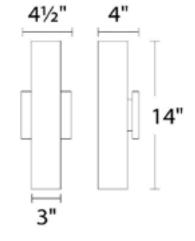
Catalog Number:



Aluminum

LINE DRAWING:

Bronze



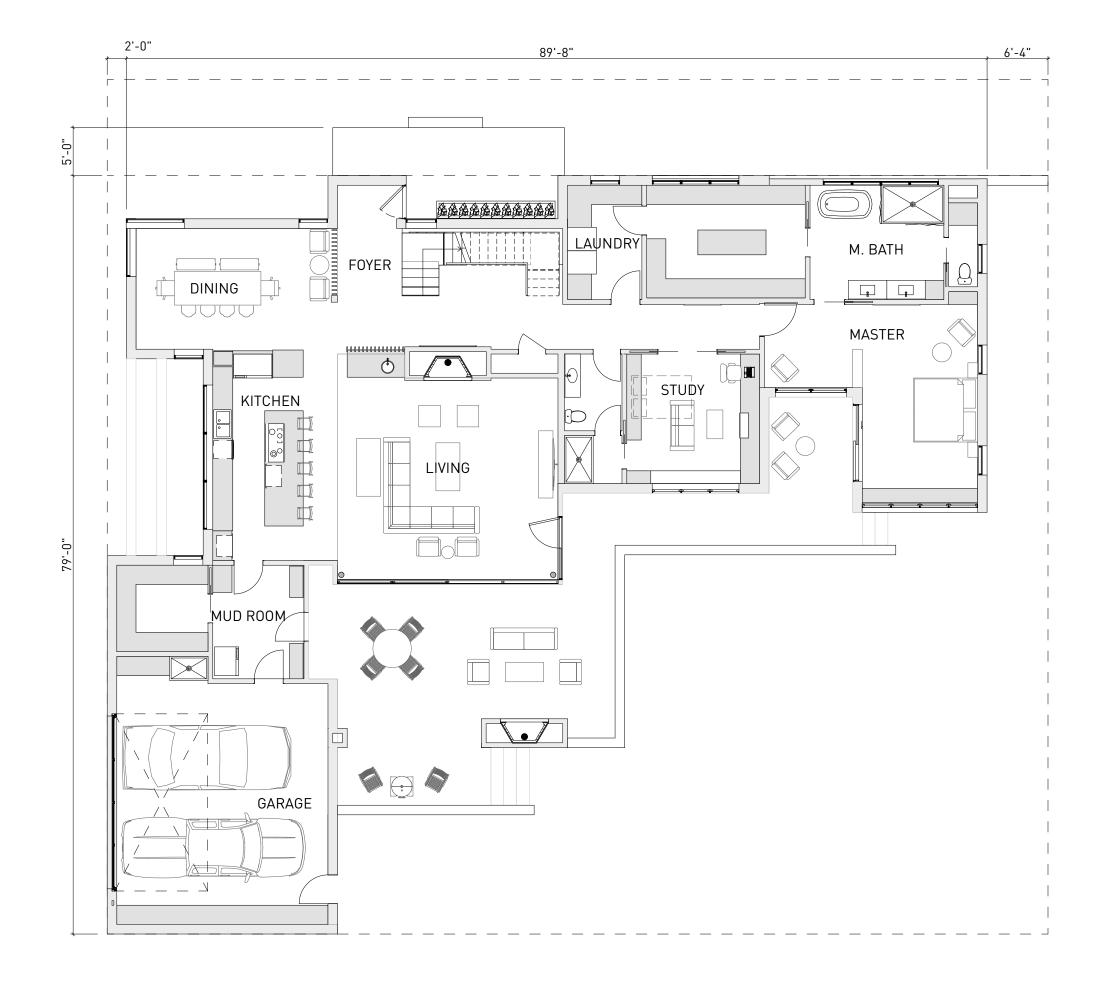
WS-W36614

LIGHTING @ GARAGE DOOR

SNOWDON RESIDENCE

GR

PROPOSED FINISHES & PRODUCTS

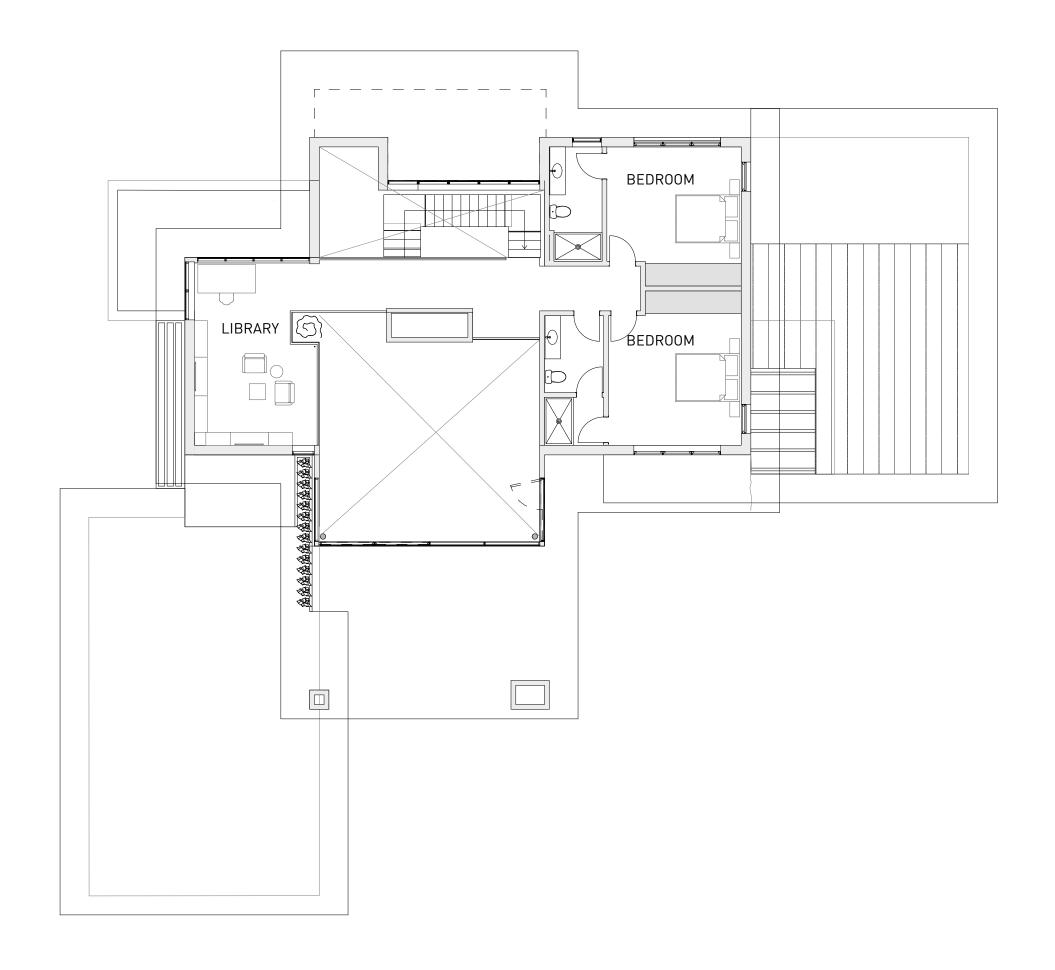




SNOWDON RESIDENCE

PROPOSED PLAN - GROUND FLOOR

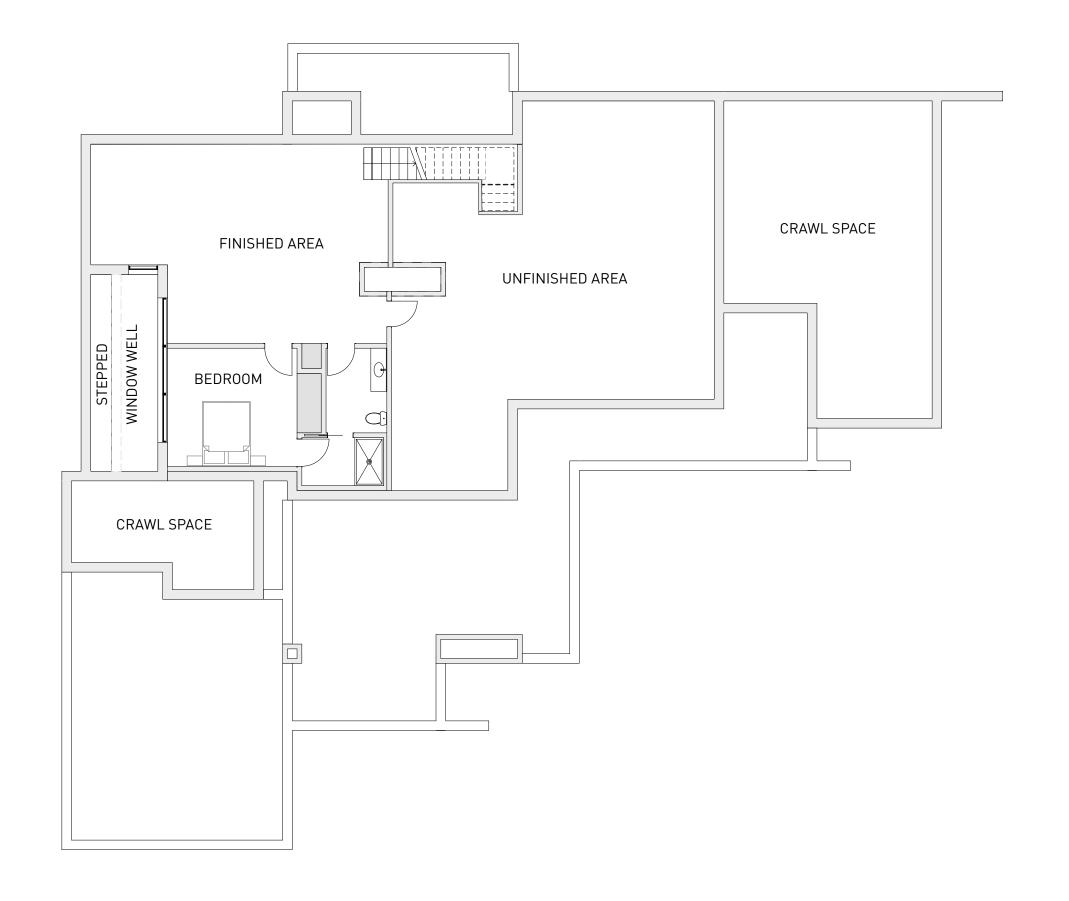
G-01





SNOWDON RESIDENCE

2711 BRENTWOOD RD | BEXLEY, OH







SNOWDON RESIDENCE

2711 BRENTWOOD RD | BEXLEY, OH